# **CYLINDER 3** SUSPENDED CABLE

Our best-selling cylinders keep getting better. Suspended cylinders are offered in a broad range of sizes and more than a dozen finish options, with field-cuttable cables and lumens from 800 to almost 4000lm.

PROJECT NAME:

TYPE:



ORDERING INFORMATION					Quick Ship Product. All rough in components ship within 10 days up to quantities of 100.			JA8-2022 COMPLIANCE INDICATED BY SHADING				
CYLINDER	LENGTH	FUNCTION	RATING	CYLINDER FINISH	BAFFLE FINISH	CRI/WATTAGE PACKAGE	ССТ	OPTIC (UGR)	MEDIA	POWER SUPPLY	MOUNTING	
СРЗХ		D	1									
₽ <b>3X</b> 3.91‴Ø	OTOD TO DIACK			<ul> <li>AB Architectural Bronze</li> <li>BB Burnt Bronze</li> <li>BK Black</li> <li>CF Custom Finish* <ul> <li>(Consult Factory)</li> </ul> </li> <li>ALUMINA FINISHES</li> <li>01 Brushed Obsidian</li> <li>02 Matte Obsidian</li> <li>03 Brushed Dark Patinated Bronze</li> <li>04 Matte Dark Patinated Bronze</li> <li>05 Brushed Aged Aluminum</li> <li>06 Matte Aged Aluminum</li> <li>07 Brushed Cast Brass</li> <li>08 Matte Cast Brass</li> </ul>	<ul><li>09 Brushed Light Patinated Bronze</li><li>10 Matte Light</li></ul>	97511B         97+ CRI, 11 Watts           975 Im delivered         97517B         97+ CRI, 17 Watts           1528 Im delivered         97523B         97+ CRI, 23 Watts           2012 Im delivered         97532B         97+ CRI, 32 Watts           2651 Im delivered         97533B* 97+ CRI, 32 Watts         3092 Im delivered           97538B* 97+ CRI, 38 Watts         3092 Im delivered         *IRemote driver required]           9742B         90+ CRI, 24 Watts         Incandescent Profile           1642 Im delivered         *IRemote driver de/         *IRemote driver de/		*(17 Watts only)           15         15°         (<13)	<ul> <li>*(Required for 10° optic)</li> <li>ALTERNATE MEDIA</li> <li>0 No Lens*</li> <li>*(Not available for Warm Dim)</li> <li>2 Honey Comb Louver (HCL)*</li> <li>*(Not available for Warm Dim)</li> <li>3 Clear Glass Lens (GGL)*</li> <li>*(Not available for Warm Dim)</li> <li>5 Frosted Glass Lens (FGL)</li> <li>6 Frosted Soft Focus Lens (FSFL)</li> <li>7 Frosted Linear Spread Lens (FLSL)</li> <li>C Clear Glass Film w/ Honeycomb Louver</li> <li>S Soft Focus Fitm w/ Honeycomb Louver</li> </ul>	UCA 0-10V Analog 120-277V 1CE 120V Electronic Forward/Reverse	ROUGH-IN JBMP 4" Sq. or 4, Junction Box Mount Plate FINISH OUT CMJB * 1/2" and 3 Conduit Ceiling Mor Junction B *1Available in powdercoa Mount Kit* SMK3 3/0 Surface Mount Kit* SMK4 4/0 Surface Mount Kit* *1Available in powdercoa finishes.J	

## PART NUMBER NOTES

CP3X ships as e.g., CP3X048WFB1WHBK80S32B14UCA3

luciferlighting.com

Remote driver ships as e.g., PS-RMT-80S32B-1RA3

Mounting part numbers listed on page 5



©2024 Lucifer<sup>®</sup> Lighting Company

As part of its policy of continuous research and product development, the company reserves the right to change or withdraw specifications without prior notice.



[PH] +1-210-227-7329 pg. 1 [FAX] +1-210-227-4967

## CYLINDER 3 SUSPENDED CABLE

## ACCESSORIES

REPLACMENT MEDIA	
SFL-CY3X-03	Soft Focus Lens
HCL-CY3X-03	Honeycomb Louver *
*(Not available for Warm Dim	)
CGL-CY3X-03	Clear Glass Lens *
*(Not available for Warm Dim	)
🗆 FGL-CY3X-03	Frosted Glass Lens
□ FSFL-CY3X-03	Frosted Soft Focus Lens
FLSL-CY3X-03	Frosted Linear Spread Lens
CGL-HCL-CY3X-03	Clear Glass Film W/ Honeycomb Louver
SFL-HCL-CY3X-03	Soft Focus Film W/ Honeycomb Louver
	,

## STATIC WHITE REPLACEMENT OPTICS

🗆 R0-70-15-S	15° optic
🗆 R0-70-20-S	20° optic
🗆 R0-70-25-S	25° optic
🗆 R0-70-40-S	40° optic
🗆 R0-70-60-S	60° optic

## WARM DIM REPLACEMENT OPTICS

🗆 R0-70-20-W	20° optic
🗆 R0-70-25-W	25° optic
🗆 R0-70-40-W	40° optic
🗆 R0-70-60-W	60° optic

## **TUNABLE WHITE REPLACEMENT OPTICS**

🗆 RO-70-15-T	15° optic
🗆 R0-70-20-T	20° optic
🗆 R0-70-25-T	25° optic
🗆 RO-70-40-T	40° optic
🗆 RO-70-60-T	60° optic

## **EMERGENCY LIGHTING - REMOTE MOUNT ONLY**

During disruption of main power, emergency battery inverter provides temporary 120V or 277V to fixture.

- □ EMB-S-25-120/277-LEDX 25 watt max capacity, 120 or 277 VAC 60Hz
- 100 watt max capacity, 120 VAC 60Hz, 0-10V dimmable □ EMB-S-100-120-LEDX
- □ EMB-S-100-277-LEDX 100 watt max capacity, 277 VAC 60Hz, 0-10V dimmable
- □ EMB-S-250-120/277-LEDX

EMB-S-250-120/277-LEDX 250 watt max capacity, 120 or 277 VAC 60Hz \*SHUNT REQUIRED FOR USE WITH ATHENA AND CASAMBI CONTROLS, CONSULT FACTORY FOR DETAILS.





## CYLINDER 3 SUSPENDED CABLE

## STATIC WHITE PERFORMANCE - 3000K

LUMEN	WATTAGE	10° OPTIC SOFT FOCUS LENS		15° OPTIC SOFT FOCUS LENS		20° OPTIC SOFT FOCUS LENS		25° OPTIC SOFT FOCUS LENS		40° OPTIC SOFT FOCUS LENS		60° OPTIC SOFT FOCUS LENS	
PACKAGE	WATTAGE	DLVD	LPW										
80S11B	11	-	-	1169	106	1240	112	1243	112	1185	107	1156	105
80S17B	17	819	48	1171	104	1943	114	1931	113	1858	109	1801	105
80S23B	23	-	-	2301	100	2559	111	2541	110	2409	104	2373	103
80S32B	32	-	-	2913	91	3372	105	3339	104	3170	99	3111	97
80S38B	38	-	-	3226	84	3932	103	3856	101	3680	96	3614	95
90S11B	11	-	-	1008	91	1060	96	1062	96	1013	92	988	89
90S17B	17	706	42	1527	89	1661	97	1650	97	1588	93	1539	90
90S23B	23	-	-	1984	86	2187	95	2172	94	2059	89	2028	88
90S32B	32	-	-	2511	78	2882	90	2854	89	2709	84	2659	83
90S38B	38	-	-	2781	73	3361	88	3296	86	3121	82	3089	81
97S11B	11	-	-	887	80	975	88	977	88	932	84	909	82
97S17B	17	609	36	1344	79	1528	89	1518	89	1461	85	1416	83
97S23B	23	-	-	1746	75	2012	87	1998	86	1894	82	1866	81
97S32B	32	-	-	2210	69	2651	82	2626	82	2492	77	2446	76
97S38B	38	-	-	2447	64	3092	81	3032	79	2893	76	2842	74
90W24BL (2700K-1800K)	24	-	-	-	-	1642	71	1626	70	1556	67	1491	64
90W24BD (3000K-1800K)	24	-	-	-	-	1777	77	1742	75	1685	73	1600	69
90T32BTR (4000K-1800K)	32	-	-	2251	70	2325	72	2319	72	2359	73	2352	73
90T32BTH (5000K-2700K)	32	-	-	2458	76	2580	80	2533	79	2394	74	2291	71

#### MEDIA LIGHT LOSS FACTOR

MEDIA	LIGHT LOSS FACTOR
No Lens	1.07
CGL	0.99
SFL	1.00
FGL	0.88
FSFL	0.91
FLSL	0.81
HCL	0.71
SFL+HCL	0.66

## OUTPUT MULTIPLIER

00110114	SST. ST. SETH EIER							
ССТ	CCT SCALE							
2400K	0.76							
2700K	0.957							
3000K	1.000							
3500K	1.019							
4000K	1.030							

## TUNABLE WHITE MULTIPLIER

ССТ	5000K- 2700K	4000K- 1800K
5000K	1.16	-
4000K	1.08	1.14
3500K	1.04	1.07
3000K	1.00	1.00
2700K	0.96	0.92
2400K	-	0.84
1800K	-	0.69

## JA8-2022 INDICATED BY SHADING

10° OPTIC	15° OPTIC	20° OPTIC	25° OPTIC	40° OPTIC	60° OPTIC	WALLWASH
SOFT FOCUS LENS	WALLWASH LENS					
<10	<13	<10	<10	<10	<13	>19

UNIFIED GLARE RATING

## WARM DIM PERFORMANCE - SOFT FOCUS LENS - 20° OPTIC

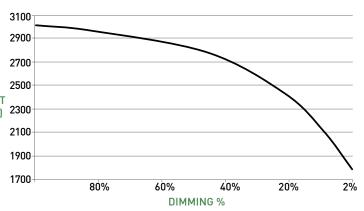
INCANDESCENT DIMMING PROFILE									
90W24BL 2700K - 1800K	Full on 100%	Dimmed to 80%	Dimmed to 70%	Dimmed to 50%	Dimmed to 20%	Dimmed to 10%	Dimmed to 2%		
ССТ (К)	2700	2650	2620	2520	2180	1950	1800		
Light Output (Lm)	1642	1314	1149	821	328	164	33		
Power (W)	24	18	16	12	5	2.3	0.5		
Efficacy (LPW)	71	71	71	71	71	71	71		

#### 2800 2600 2400 CCT 2200 ССТ (K) 2300 (K) 2000 1800 1600 80% 60% 40% 20% 2% **DIMMING %**

luciferlighting.com

## HALOGEN DIMMING PROFILE

90W24BD 3000K - 1800K	Full on 100%	Dimmed to 80%	Dimmed to 70%	Dimmed to 50%	Dimmed to 20%	Dimmed to 10%	Dimmed to 2%
ССТ (К)	3000	2950	2920	2775	2375	2000	1800
Light Output (Lm)	1777	1422	1244	889	355	178	36
Power (W)	24	18	16	12	5	2.3	0.5
Efficacy (LPW)	74	74	74	74	74	74	74





#### ©2024 Lucifer<sup>®</sup> Lighting Company

As part of its policy of continuous research and product development, the company reserves the right to change or withdraw specifications without prior notice.

## CYLINDER 3 SUSPENDED CABLE

## PENDANT

## A CANOPY

## **DIMENSIONS / DRAWINGS**

Die-cast 1.80" (46mm) canopy accommodates flat and slope ceiling conditions. Conceals hidden twiston mounting hardware. Available with integral or remote driver.

## CABLE

Black and white wiring harness available; up to 192.0" length; cable may be cut in field.

## **C** LUMINAIRE

Die-cast body with integral heat sink and LED.

## 01 OPTICS

Robust light engine with optimized optic pairing integrates Reflection, Refraction, and TIR offering 10°, 15°, 20°, 25°, 40° & 60° beams.

## 10° FIELD REDUCER

Included with 10° optic. Reduces field angle by 16%.

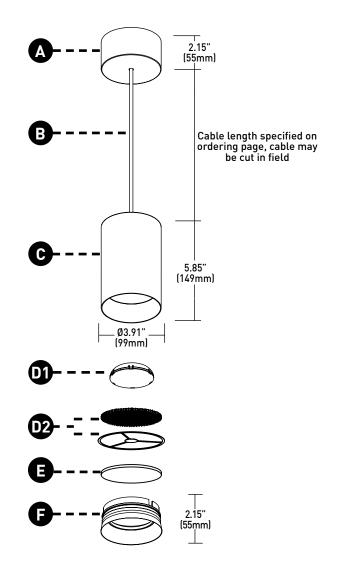
## 🕑 MEDIA

Ø

Cylinder baffle assembly can accept 2 lenses; soft focus lens or no lens standard and sealed in place.

## BAFFLE

Die-cast baffle minimizes aperture glare and conceals view into fixture.





©2024 Lucifer<sup>®</sup> Lighting Company

As part of its policy of continuous research and product development, the company reserves the right to change or withdraw specifications without prior notice.

## MOUNTING

## **DIMENSIONS / DRAWINGS**

J-Box supplied

Ceiling substrate,

cutout as required

J-box mounting

Concealer plate

plate

2.00"(51mm)

by others

Mounting

adaptor plate

1.80"(46mm)

Blank off plug

Mounting adaptor plate

STANDARD

ENCLOSURE

6.60"(168mm)

3.20"(81mm)

PS-RMT weight - 1.40 lbs

G

Ceiling substrate Ø2-3/4"(70mm)

EMT conduit

(by others), no

fitting required

Conduit & wiring

supplied by others

f a

cutout



Mounting plate (concealed) for standard 4" square or 4" 4/0 j-box . To be installed during rough-in prior to substrate. Fixture to mount flush with minimalist transition to ceiling.

Part Number - CP3X-JBMP

## SMK3

Surface mount kit includes mounting plate and 4" concealer plate that installs between fixture and standard 3" 3/0 j-box for existing applications where standard j-box cutout is to be concealed.

Part Number - CP3X-SMK-3/0-(FINISH)

## SMK4

O

Surface mount kit includes mounting plate and 5" concealer plate that installs between fixture and standard 4" 4/0 j-box for existing applications where standard j-box cutout is to be concealed.

Part Number - CP3X-SMK-4/0-(FINISH)

## 🕖 СМЈВ

Ceiling mount junction box perfectly matches the cylinder profile for a continuous, integrated look where exposed ceiling mount junction box and conduit applications apply. For use with 1/2" and 3/4" EMT conduit only. Features two conduit entrances on either side and one conduit knockout on top of j-box. J-box is IP10 rated; painted finishes only. Blank off plugs included.

Part Number - CP3X-CMJB-(FINISH)

## MOUNTING NOTES

- JBMP and SMK-3/0 & 4/0 not recommended for use with pancake style j-box.
- Fixtures are surface mount and must have access to free air. For applications involving slat ceilings or confined mounting, consult Comprehensive Install Guide for required clearances for proper air flow and servicing.

## **REMOTE POWER SUPPLY**

## K PS-RMT

Remote power supply must be mounted in accessible area. Mounting device still required. Consult page 7 for dimming compatibility list. Consult install guide for complete details of suitable controls, wiring diagrams, and maximum allowable secondary run lengths between PS-RMT and cylinder.

ATHENA / CASAMBI CONTROL
 Controls integrated into remote driver

assembly. All equipment is serviceable.

Athena Model Number: A-WN-D01-RF-BL & DC-0EM-DBI

Casambi Model Number: BT-S1E1-5400

## ATHENA / CASAMBI EM SHUNT

Inlcuded with drivers specified as ASR, ADR, CSR, or CDR. One required for each wireless EM fixture, requires class 2 control wiring between fixture and shunt. Features integrated test switch.

luciferlighting.com

Model Number: PS-RMT-SHUNT



©2024 Lucifer<sup>®</sup> Lighting Company

6.94

As part of its policy of continuous research and product development, the company reserves the right to change or withdraw specifications without prior notice.

3,35'

2.00

ATHENA / CASAMBI

EM SHUNT

J-Box supplied by others

Mounting

adaptor plate

ATHENA / CASAMBI

ENCLOSURE

6.94'

## TECHNICAL

## CONSTRUCTION

<u>Pendant</u>: Machined aluminum body with integrated heat sink; painted finishes are granulated powder coat. Alumina finishes are anodized aluminum. <u>CMJB</u>: Die-cast aluminum body; painted finishes are granulated powder coat. <u>Remote Power Supply</u>: 22 Gauge galvanized steel.

## STATIC WHITE LED

2-step MacAdam ellipse LED module available in 80+, 90+ and 95+ CRI configurations in color temperatures of 2700K, 3000K, 3500K and 4000K. 3-step MacAdam ellipse LED module available in 90+ CRI configuration in color temprtature of 2400K. Average rated lamp life: 50,000 hours. LED and driver assemblies are field-replaceable.

## WARM DIM LED

3-step MacAdam ellipse warm dim LED module available in 90+ CRI configuration. 3000K or 2700K at full brightness, warming to 1800K at full dim. Average rated lamp life of 50,000 hours. LED and driver assemblies are field-replaceable.

## TUNABLE WHITE LED 👎

3-step MacAdam ellipse tunable white LED module available in 90+ CRI configuration. Features tuning range of 2700K to 5000K and 1800K to 4000K. Average rated lamp life of 50,000 hours. Driver assemblies are field-replaceable.

## POWER SUPPLY PERFORMANCE AND DIMMING INFORMATION

		PHASE					0-10V				EC0		DALI		ATHENA	CASAMBI
Power Supply	1CE/1RE	1TR	1L2	UCA/ URA	UAN	ULN	UEG	UEN	UDG	UDN	ULH	UED	ULD	UDD	UAS/UAD	UCS/UCD
Minimum °C	-20 °C	-20 °C	0°C	-20 °C	-20 °C	-20 °C	-20 °C	-20 °C	-20°C	-20°C	0°C	-20 °C	-20 °C	-20 °C	0°C	-20 °C
Maximum °C	40 °C	40 °C	40 °C	40 °C	40 °C	40 °C	40 °C	40 °C	40 °C	40 °C	40 °C	40 °C	40 °C	40 °C	40 °C	40 °C
Dimming %	1.0%	2.0%	1.0%	1.0%	1.0%	1.0%	0.1%	0.1%	0.1%	0.1%	1.0%	0.1%	0.1%	0.1%	0.1%	0.1%

Note: For 1TR, 1L2, ULH, UAN, ULN, UEG and UEN drivers consult chart on page 8 to confirm appropriate dimming curve for compatibility with selected control.

## MAXIMUM ALLOWABLE REMOTE DRIVER WIRING DISTANCES

		۷	VIRE AW	G	
DRIVER	12	14	16	18	20
URA, 1RE	-	164'	105'	66'	40'
1TR, UAN, ULN	285'	180'	113'	71'	45'
1L2, ULH	60'	40'	25'	15'	-
UEG, UEN, UED, ULD, DD1, DG1, DN1, UAS, UCS, UAD, UCD	-	-	118'	72	46'

#### MOUNTING

Cylinder is supplied with a mounting adaptor plate, which integrates with required additional mounting accessories specified separately according to field application conditions, providing a minimalist transition from standard 4/0 or 4" square junction boxes and accommodating ceiling thicknesses of 0.44" (12mm) to 0.75" (19mm). Ceiling-mount junction box available for 1/2" (13mm) and 3/4" (19mm) conduit and feature concealed internal clamps for clean fitting-free conduit exit and entry.

## LISTING

cTUVus listed to UL1598 standard for Dry / Damp (IP30) location. Title 24 JA8-2022 Listed. NEMA 410 Compliant. Buy American Act compliant **DECLARE** 

LBC Declared.

FIXTURE WEIGHT

CP3X / Mounting - 5 lbs Remote Driver - 1.4 lbs

## LIMITED WARRANTY

Manufacturer's 1-year warranty guarantees product(s) listed to be free from defects in material and workmanship under normal use and service. 5-year warranty on LED and power supply to operate with 70% of the original flux and remain within a range of 3 duv. 10-year Lutron Advantage limited warranty available on Lutron equipped systems. Warranty period begins from the date of shipment by Seller. Consult website for full warranty terms and conditions.

#### CHANGE LOG

1.03/14/2024: ADDED 10 DEGREE FIELD REDUCER, UPDATED 10 DEGREE PERFORMANCE.





luciferlighting.com

©2024 Lucifer® Lighting Company

As part of its policy of continuous research and product development, the company reserves the right to change or withdraw specifications without prior notice. [PH] +1-210-227-7329 pg. 6 [FAX] +1-210-227-4967

## DIMMING COMPATIBILITY

## PHILIPS DRIVER COMPATIBILITY

Power supply <b>1TR</b> Manufacturer	Family/Model #
Lutron Electronics	DV-600P
Lutron Electronics	DVELV-303P
Lutron Electronics	NTELV-600
Lutron Electronics	MAELV-600
Lutron Electronics	SELV-300P
Lutron Electronics	DVLV-600P
Lutron Electronics	NFTU-5A
Lutron Electronics	CTCL-153P
Lutron Electronics	GL-600H
Lutron Electronics	S-600P
Lutron Electronics	РНРМ
Power supply <b>UAN / ULN</b> Manufacturer	Family/Model #
Lutron Electronics	DVTV plus PP-DV
Lutron Electronics	DVSCTV plus PP-DV
Lutron Electronics	DVSTV
Lutron Electronics	DVSCSTV
Lutron Electronics	QSGRJ-XP plus GRX-TVI
Lutron Electronics	QSGRJ-XE plus GRX-TVI
Lutron Electronics	QSGR-XE plus GRX-TVI
Lutron Electronics	NFTV plus PP-DV
Lutron Electronics	NTSTV
Lutron Electronics	RMJ-5T
Lutron Electronics	RMJS-8T
Lutron Electronics	FCJS-010
Lutron Electronics Leviton	FCJS-010 IllumaTch IP7 series

## LUTRON DRIVER COMPATIBILITY

Power supply <b>1L2</b> Lutron Product Family	Part No.
Maestro WirelessR 600 W dimmer	MRF2-6ND-120-
Maestro WirelessR 1000 W dimmer	MRF2-10ND-120-
Caséta® Wireless Pro 1000 W dimmer	PD-10NXD-
GRAFIK T™ CL® dimmer	GT-250M- GTJ-250M-
HomeWorks® QS adaptive dimmer	HQRD-6NA-
HomeWorks® QS 600 W dimmer	HQRD-6ND-
HomeWorks® QS 1000 W dimmer	HQRD-10ND-
RadioRA® 2 adaptive dimmer	RRD-6NA-
RadioRA® 2 1000 W dimmer	RRD-10ND
myRoom™ DIN power module	MQSE-4A1-D
HomeWorks® QS DIN power module	LQSE-4A1-D
HomeWorks® QS wallbox power module	HQRJ-WPM-6D-120
HomeWorks® wallbox power module	HWI-WPM-6D-120
GRAFIK Eye® QS control unit	QSGR-, QSGRJ-
GRAFIK Eye® 3000 control unit	GRX-3100- GRX-3500-
RPM-4U module (LCP, HomeWorks® QS, GRAFIK Systems™, Quantum®)	HW-RPM-4U-120 LP-RPM-4U-120
RPM-4A module (LCP, HomeWorks® QS, GRAFIK Systems™, Quantum®)	HW-RPM-4A-120, LP-RPM-4A-120
GP dimming panels	Various
Ariadni CL 250W dimmer	AYCL-253P-
Diva CL 250W dimmer	DVCL-253P- DCSCCL-253P-
Nova T CL 250W dimmer	NTCL-250-
Power supply <b>ULH</b> Lutron Product Family	Part No.
PowPak Dimming Modules	RMJ-EC032-DV-B
PowPak Dimming Modules	FCJ/FCJS-ECO
Energi Savr Nodes	QSN-1ECO-S
GRAFIK Eye QS control unit Homeworks QS control unit	QSN-2ECO-S
GRAFIK Eye QS control unit Homeworks QS control unit	QSGRJE (wireless) QSGRE

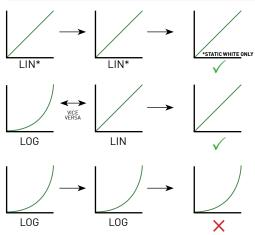
eldoLED DRIVER COMPATIBILITY

Power supply UEG / UEN Dimmer / Switch Control Manufacturer	Family/Model #
Busch-Jaeger	2112U-101
Jung	240-10
Leviton Lighting Controls	IP710-DLX
Lightolier Controls	ZP600FAM120
Lutron Electronics	Nova T® - NTFTV
Lutron Electronics	Diva® - DVTV
Lutron Electronics	Nova® - NFTV
Merten	5729
Pass & Seymour	CD4FB-W
The Watt Stopper	DCLV1
Sensor Switch	nIO EZ
Synergy	ISD BC
Power supply <b>UEG / UEN</b>	
Dimmer / Switch Control Manufacturer	Family/Model #
Dimmer / Switch Control	Family/Model # GrafixEye® GRX-TVI w GRX3503
Dimmer / Switch Control Manufacturer	
Dimmer / Switch Control Manufacturer Dimmer / Switch Control	GrafixEye® GRX-TVI w GRX3503
Dimmer / Switch Control Manufacturer Dimmer / Switch Control Manufacturer	GrafixEye® GRX-TVI w GRX3503 Energy Savr Node™ - QSN-4T16-S
Dimmer / Świtch Control Manufacturer Dimmer / Switch Control Manufacturer Lutron Electronics	GrafixEye® GRX-TVI w GRX3503 Energy Savr Node™ - QSN-4T16-S TVM2 Module
Dimmer / Świtch Control Manufacturer Dimmer / Switch Control Manufacturer Lutron Electronics Crestron®	GrafixEye® GRX-TVI w GRX3503 Energy Savr Node™ - QSN-4T16-S TVM2 Module GLX-DIMFLV8
Dimmer / Switch Control Manufacturer Dimmer / Switch Control Manufacturer Lutron Electronics Crestron® Crestron®	GrafixEye® GRX-TVI w GRX3503 Energy Savr Node <sup>™</sup> - QSN-4T16-S TVM2 Module GLX-DIMFLV8 GLXP-DIMFLV8
Dimmer / Switch Control Manufacturer Dimmer / Switch Control Manufacturer Lutron Electronics Crestron® Crestron® Crestron®	GrafixEye® GRX-TVI w GRX3503 Energy Savr Node <sup>™</sup> - QSN-4T16-S TVM2 Module GLX-DIMFLV8 GLXP-DIMFLV8 GLPAC-DIMFLV4-*
Dimmer / Świtch Control Manufacturer Dimmer / Switch Control Manufacturer Lutron Electronics Crestron® Crestron® Crestron® Crestron®	GrafixEye® GRX-TVI w GRX3503 Energy Savr Node <sup>™</sup> - QSN-4T16-S TVM2 Module GLX-DIMFLV8 GLXP-DIMFLV8 GLPAC-DIMFLV4-* GLPAC-DIMFLV8-*
Dimmer / Switch Control Manufacturer Dimmer / Switch Control Manufacturer Lutron Electronics Crestron® Crestron® Crestron® Crestron® Crestron®	GrafixEye® GRX-TVI w GRX3503 Energy Savr Node <sup>™</sup> - QSN-4T16-S TVM2 Module GLX-DIMFLV8 GLXP-DIMFLV8 GLPAC-DIMFLV8-* GLPAC-DIMFLV8-* GLPP-DIMFLV8-*
Dimmer / Switch Control Manufacturer Dimmer / Switch Control Manufacturer Lutron Electronics Crestron® Crestron® Crestron® Crestron® Crestron® Crestron®	GrafixEye® GRX-TVI w GRX3503 Energy Savr Node <sup>™</sup> - QSN-4T16-S TVM2 Module GLX-DIMFLV8 GLXP-DIMFLV8 GLPAC-DIMFLV4-* GLPAC-DIMFLV4-* GLPP-DIMFLVEX-PM GLPP-1DIMFLV2X-PM
Dimmer / Switch Control Manufacturer Dimmer / Switch Control Manufacturer Lutron Electronics Crestron® Crestron® Crestron® Crestron® Crestron® Crestron® Crestron® Crestron®	GrafixEye® GRX-TVI w GRX3503 Energy Savr Node <sup>™</sup> - QSN-4T16-S TVM2 Module GLX-DIMFLV8 GLXP-DIMFLV8 GLPAC-DIMFLV4-* GLPAC-DIMFLV4-* GLPP-DIMFLVEX-PM GLPP-1DIMFLV2EX-PM GLPP-1DIMFLV3EX-PM
Dimmer / Switch Control Manufacturer Dimmer / Switch Control Manufacturer Lutron Electronics Crestron® Crestron® Crestron® Crestron® Crestron® Crestron® Crestron® Crestron® Crestron®	GrafixEye® GRX-TVI w GRX3503 Energy Savr Node™ - QSN-4T16-S TVM2 Module GLX-DIMFLV8 GLXP-DIMFLV8 GLPAC-DIMFLV4-* GLPAC-DIMFLV8-* GLPP-DIMFLV8-* GLPP-1DIMFLV2X-PM GLPP-1DIMFLV2EX-PM DIN-A08
Dimmer / Świtch Control Manufacturer Dimmer / Switch Control Manufacturer Lutron Electronics Crestron® Crestron® Crestron® Crestron® Crestron® Crestron® Crestron® Crestron® Crestron® Crestron®	GrafixEye® GRX-TVI w GRX3503 Energy Savr Node™ - QSN-4T16-S TVM2 Module GLX-DIMFLV8 GLXP-DIMFLV8 GLPAC-DIMFLV4-* GLPAC-DIMFLV8-* GLPP-DIMFLV8-* GLPP-1DIMFLV8-* GLPP-1DIMFLV2EX-PM GLPP-1DIMFLV3EX-PM DIN-A08 DIN-4DIMFLV4

#### ANALOG DRIVERS AND DIMMERS DIMMER DRIVER



OUTPUT



LIN = LINEAR LOG = LOGARITHMIC \*LIN-TO-LIN NOT COMPATIBLE FOR WARM DIM



Quantum Hub

Quantum Hub

Quantum Hub

Quantum Hub

Homeworks QS power module myRoom Plus power module

©2024 Lucifer® Lighting Company

As part of its policy of continuous research and product development, the company reserves the right to change or withdraw specifications without prior notice.

QP2-

QP2-

QP2-

QP2-

2C

4C

6C

8C

LUTRON

LQSE-2ECO-D