CYLINDER 3 SUSPENDED CABLE

Our best-selling cylinders keep getting better. Suspended cylinders are offered in a broad range of sizes and more than a dozen finish options, with field-cuttable cables and lumens from 800 to almost 4000lm.

ORDERING INFORMATION

Quick Ship Product. All rough in components ship within 10 days up to quantities of 100. 4

	up to quantities of 100.												
CYLINDER	LENGTH	FUNCTION	RATING	CYLINDER FINISH	BAFFLE FINISH	CRI/WATTAGE PACKAGE	ССТ	OPTIC (UGR)	MEDIA	POWER SUPPLY	MOUNTING		
СРЗХ		D	1								EXMP		
	096W 96" White 192W 192" White 096B 96" Black	D Downlight * UP/DOWN SPECIFICATIONS ON SEPARATE DOCUMENT		POWDERCOAT FINISHES WH White AG Satin Silver AU Cashmere Gold AB Architectural Bronze BB Burnt Bronze BK Black CF Custom Finish* *(Consult Factory) ALUMINA FINISHES 01 Brushed Obsidian 02 Matte Obsidian 03 Brushed Dark Patinated Bronze 04 Matte Dark Patinated Bronze 05 Brushed Aged Aluminum 06 Matte Aged Aluminum 07 Brushed Cast Brass 08 Matte Cast Brass 09 Brushed Light Patinated Bronze 10 Matte Light Patinated Bronze 10 Matte Light Patinated Bronze 10 Matte Light Patinated Bronze	POWDERCOAT FINISHES WH White AG Satin Silver AU Cashmere Gold AB Architectural Bronze BB Burnt Bronze BK Black CF Custom Finish* *(Consult Factory) ALUMINA FINISHES 01 Brushed Obsidian 02 Matte Obsidian 03 Brushed Dark Patinated Bronze 04 Matte Dark Patinated Bronze 05 Brushed Aged Aluminum 06 Matte Aged Aluminum 07 Brushed Cast Brass 08 Matte Cast Brass 09 Brushed Light Patinated Bronze 10 Matte Light Patinated Bronze 10 Matte Light Patinated Bronze	STATIC WHITE 80511B 80+ CRI, 11 Watts 1240 Im delivered 80517B 80+ CRI, 11 Watts 1943 Im delivered 80523B 80+ CRI, 23 Watts 2559 Im delivered 80532B 80532B 80+ CRI, 23 Watts 3372 Im delivered 80538B* 80538B* 80+ CRI, 38 Watts 3932 Im delivered *IRemote driver required! 90517B 90+ CRI, 11 Watts 1060 Im delivered 90523B 90517B 90+ CRI, 11 Watts 1061 Im delivered 90523B 90523B 90+ CRI, 23 Watts 2882 Im delivered 90532B* 90517B 90+ CRI, 32 Watts 2882 Im delivered *IRemote driver required! 90532B 90+ CRI, 32 Watts 28311 Im delivered *97517B 97517B 97+ CRI, 11 Watts 1528 Im delivered *177532B 97+ CRI, 23 Watts 2012 Im delivered 97532B 97+ CRI, 32 Watts 2012 Im delivered *7532B* 97532B* 97+ CRI, 32 Watts	24 2400K* 190+CRI only, 17W maxl 27 27 2700K 30 3000K 35 3500K 40 4000K	10 10°* (<10)	MEDIA STANDARD MEDIA 4 Soft Focus Lens (SFL)* *IRequired for 10° optic] ALTERNATE MEDIA 0 No Lens* *INot available for Warm Dim 2 Honey Comb Louver (HCL)* *INot available for Warm Dim 3 Clear Glass Lens (CGL)* *INot available for Warm Dim 3 Clear Glass Lens (FGL) 6 Frosted Glass Lens (FGL) 6 Frosted Soft Focus Lens (FSFL) 7 Frosted Linear Spread Lens (FLSL) C Clear Glass Film w/ Honeycomb Louver S Soft Focus Film w/ Honeycomb Louver	POWER SUPPLY INTEGRAL 2IE Electronic Forward / Reverse 220V-240V REMOTE (220-277V) 2EG eldoLED, SOLOdrive 0.1%0-10V, LOG 2EN eldoLED, SOLOdrive 0.1% DALI, LOG 2LD eldoLED, SOLOdrive 0.1% DALI, LIN 2ED eldoLED, SOLOdrive 0.1% DALI, LIN	EXMP EXMP Export Mounting Plate Features 89mm diameter canopy		
				PAGE 2	PAGE 2	*SEE PAGE 3 FOR DETAILED PER- FORMANCE CONFIGURATIONS AND WARM DIM PROFILE COMPARISON. TUNABLE WHITE (REMOTE DRIVER ONLY) 90T32B 90+ CRI, 32 Watts Warm Profile 2325 Im delivered Cool Profile 2580 Im delivered *ALL DELIVERED LUMEN OUT- PUTS REFLECT 3000K PAIRED WITH 20° OPTIC AND SOFT FOCUS LENS.	TR 4000K- 1800K TH 5000K- 2700K	15 15° (<13)		TUNABLE WHITE REMOTE (220-277V) 2DD eldoLED, DUALdrive 0.1% DALI, LOG			

PART NUMBER NOTES

CP3X ships as e.g., CP3X048WFB1WHBK80S32B30402EG24

Remote driver ships as e.g., PS-RMT-80S32B-2EA2



[DATE OF REV: 05062024]

©2024 Lucifer[®] Lighting Company

As part of its policy of continuous research and product development, the company reserves the right to change or withdraw specifications without prior notice.



[FAX] +1-210-227-4967

PROJECT NAME:

TYPE:

ACCESSORIES

REPLACMENT MEDIA	
SFL-CY3X-03	Soft Focus Lens
HCL-CY3X-03	Honeycomb Louver *
*(Not available for Warm Dim)
CGL-CY3X-03	Clear Glass Lens *
*(Not available for Warm Dim)
FGL-CY3X-03	Frosted Glass Lens
FSFL-CY3X-03	Frosted Soft Focus Lens
FLSL-CY3X-03	Frosted Linear Spread Lens
CGL-HCL-CY3X-03	Clear Glass Film W/ Honeycomb Louver
SFL-HCL-CY3X-03	Soft Focus Film W/ Honeycomb Louver

STATIC WHITE REPLACEMENT OPTICS

 □ R0-70-15-S
 15° optic

 □ R0-70-20-S
 20° optic

 □ R0-70-25-S
 25° optic

 □ R0-70-40-S
 40° optic

 □ R0-70-60-S
 60° optic

WARM DIM REPLACEMENT OPTICS

 □ R0-70-20-W
 20° optic

 □ R0-70-25-W
 25° optic

 □ R0-70-40-W
 40° optic

 □ R0-70-60-W
 60° optic

TUNABLE WHITE REPLACEMENT OPTICS

🗆 R0-70-15-T	15° optic
🗆 R0-70-20-T	20° optic
🗆 R0-70-25-T	25° optic
🗆 R0-70-40-T	40° optic
🗆 R0-70-60-T	60° optic

SUCTION CUP TOOL

CYX-TOOL-SUCTION Baffle removal tool, provided with every 5 fixtures

EMERGENCY LIGHTING - REMOTE MOUNT ONLY

During disruption of main power, emergency battery inverter provides temporary 120V or 277V to fixture.

EMB-S-25-120/277-LEDX 25 watt max capacity, 120 or 277 VAC 60Hz

EMB-S-100-120-LEDX 100 watt max capacity, 120 VAC 60Hz, 0-10V dimmable

EMB-S-100-277-LEDX 100 watt max capacity, 277 VAC 60Hz, 0-10V dimmable

EMB-S-250-120/277-LEDX 250 watt max capacity, 120 or 277 VAC 60Hz

*SHUNT REQUIRED FOR USE WITH ATHENA AND CASAMBI CONTROLS, CONSULT FACTORY FOR DETAILS.





STATIC WHITE PERFORMANCE - 3000K

LUMEN PACKAGE	WATTACE	10° OPTIC FIELD REDUCER		15° OPTIC SOFT FOCUS LENS SC			20° OPTIC SOFT FOCUS LENS		25° OPTIC SOFT FOCUS LENS		40° OPTIC SOFT FOCUS LENS		60° OPTIC SOFT FOCUS LENS	
	WAITAGE	DLVD	LPW	DLVD	LPW	DLVD	LPW	DLVD	LPW	DLVD	LPW	DLVD	LPW	
80S11B	11	-	-	1169	106	1240	112	1243	112	1185	107	1156	105	
80S17B	17	819	48	1171	104	1943	114	1931	113	1858	109	1801	105	
80S23B	23	-	-	2301	100	2559	111	2541	110	2409	104	2373	103	
80S32B	32	-	-	2913	91	3372	105	3339	104	3170	99	3111	97	
80S38B	38	-	-	3226	84	3932	103	3856	101	3680	96	3614	95	
90S11B	11	-	-	1008	91	1060	96	1062	96	1013	92	988	89	
90S17B	17	706	42	1527	89	1661	97	1650	97	1588	93	1539	90	
90S23B	23	-	-	1984	86	2187	95	2172	94	2059	89	2028	88	
90S32B	32	-	-	2511	78	2882	90	2854	89	2709	84	2659	83	
90S38B	38	-	-	2781	73	3361	88	3296	86	3121	82	3089	81	
97S11B	11	-	-	887	80	975	88	977	88	932	84	909	82	
97S17B	17	609	36	1344	79	1528	89	1518	89	1461	85	1416	83	
97S23B	23	-	-	1746	75	2012	87	1998	86	1894	82	1866	81	
97S32B	32	-	-	2210	69	2651	82	2626	82	2492	77	2446	76	
97S38B	38	-	-	2447	64	3092	81	3032	79	2893	76	2842	74	
90W24BL (2700K-1800K)	24	-	-	-	-	1642	68	1626	67	1556	64	1491	62	
90W24BD (3000K-1800K)	24	-	-	-	-	1777	74	1742	72	1685	70	1600	66	
90T32BTR (4000K-1800K)	32	-	-	2251	70	2325	72	2319	72	2359	73	2352	73	
90T32BTH (5000K-2700K)	32	-	-	2458	76	2580	80	2533	79	2394	74	2291	71	

MEDIA LIGHT LOSS FACTOR

MEDIA	LIGHT LOSS FACTOR					
No Lens	1.07					
CGL	0.99					
SFL	1.00					
FGL	0.88					
FSFL	0.91					
FLSL	0.81					
HCL	0.71					
SFL+HCL	0.66					

OUTPUT MULTIPLIER

ССТ	CCT SCALE
2400K	0.76
2700K	0.957
3000K	1.000
3500K	1.019
4000K	1.030

TUNABLE WHITE MULTIPLIER

ССТ	5000K- 2700K	4000K- 1800K		
5000K	1.16	-		
4000K	1.08	1.14		
3500K	1.04	1.07		
3000K	1.00	1.00		
2700K	0.96	0.92		
2400K	-	0.84		
1800K	-	0.69		

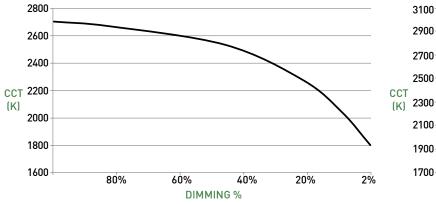
75+ LPW configurations comply with residential Part L 95+ LPW configurations comply with commercial Part L

UNIFIED GLARE RATING

10° OPTIC	15° OPTIC	20° OPTIC	25° OPTIC	40° OPTIC	60° OPTIC
FIELD REDUCER	SOFT FOCUS LENS				
<10	<13	<10	<10	<10	<13

WARM DIM PERFORMANCE - SOFT FOCUS LENS - 20° OPTIC

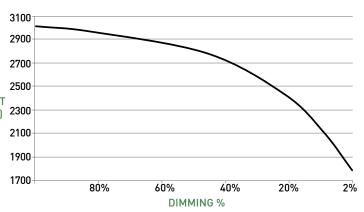
INCANDESCENT DIMMING PROFILE											
90W24BL 2700K - 1800K	Full on 100%	Dimmed to 80%	Dimmed to 70%	Dimmed to 50%	Dimmed to 20%	Dimmed to 10%	Dimmed to 2%				
ССТ (К)	2700	2650	2620	2520	2180	1950	1800				
Light Output (Lm)	1642	1314	1149	821	328	164	33				
Power (W)	24	19	17	12	5	2.4	0.5				
Efficacy (LPW)	68	68	68	68	68	68	68				



luciferlighting.com

STANDARD DIMMING PROFILE

90W24BD 3000K - 1800K	Full on 100%	Dimmed to 80%	Dimmed to 70%	Dimmed to 50%	Dimmed to 20%	Dimmed to 10%	Dimmed to 2%
ССТ (К)	3000	2950	2920	2775	2375	2000	1800
Light Output (Lm)	1777	1422	1244	889	355	178	36
Power (W)	24	19	17	12	5	2.4	0.5
Efficacy (LPW)	74	74	74	74	74	74	74





©2024 Lucifer[®] Lighting Company

As part of its policy of continuous research and product development, the company reserves the right to change or withdraw specifications without prior notice.

PENDANT

A EXPORT MOUNTING PLATE

Export mounting plate (concealed) to be installed above ceiling substrate. Features minimalist 89mm diameter canopy.

B CANOPY

Die-cast 2.15" (55mm) canopy accommodates flat and slope ceiling conditions. Conceals hidden twist-on mounting hardware. Available with integral or remote driver.

CABLE

Black and white wiring harness available; up to 192.0" length; cable may be cut in field.

D LUMINAIRE

Die-cast body with integral heat sink and LED.

OPTICS

Robust light engine with optimized optic pairing integrates Reflection, Refraction, and TIR offering 10°, 15°, 20°, 25°, 40° & 60° beams.

10° FIELD REDUCER

Included with 10° optic. Reduces field angle by 16%

MEDIA

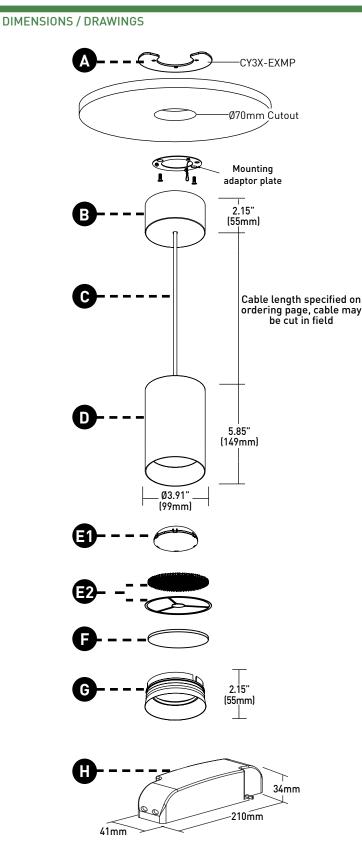
Cylinder baffle assembly can accept 2 lenses; soft focus lens or no lens standard and sealed in place.

G BAFFLE

Die-cast baffle minimizes aperture glare and conceals view into fixture.

REMOTE POWER SUPPLY

Remote power supply provides additional driver options. See page 5 for maxiumum allowable wiring distance. Must be installed in an accessible location.





luciferlighting.com

©2024 Lucifer[®] Lighting Company

As part of its policy of continuous research and product development, the company reserves the right to change or withdraw specifications without prior notice.

TECHNICAL

CONSTRUCTION

<u>Pendant</u>: Die-cast aluminum body with integrated heat sink; painted finishes are granulated powder coat. Alumina finishes are anodized aluminum. <u>Remote Power Supply</u>: 22 Gauge galvanized steel.

STATIC WHITE LED

2-step MacAdam ellipse LED module available in 80+, 90+ and 97+ CRI configurations in color temperatures of 2700K, 3000K, 3500K and 4000K. 3-step MacAdam ellipse LED module available in 90+ CRI configuration in color temprtature of 2400K. Average rated lamp life: 50,000 hours. LED and driver assemblies are field-replaceable. Average rated lamp life of 50,000 hours. LED and driver assemblies are field-replaceable.

WARM DIM LED

3-step MacAdam ellipse warm dim LED module available in 90+ CRI configuration. 3000K or 2700K at full brightness, warming to 1800K at full dim. Average rated lamp life of 50,000 hours. LED and driver assemblies are field-replaceable.

TUNABLE WHITE LED 👎

3-Step MacAdam ellipse tunable white LED module available in 90+ CRI configuration. Features tuning range of 2700K to 5000K and 1800K to 4000K. Average rated lamp life of 50,000 hours. Driver assemblies are field-replaceable.

POWER SUPPLY PERFORMANCE AND DIMMING INFORMATION

	PHASE	0-10V			DALI	
Power Supply	2IE	2EG	2EN	2ED	2LD	2DD
Minimum °C	-20 °C	-20 °C	-20 °C	-20°C	-20 °C	-20 °C
Maximum °C	40°C	40 °C	40 °C	40 °C	40°C	40 °C
Dimming %	2.0%	0.1%	0.1%	0.1%	0.1%	0.1%

Note: For EG and EN drivers consult chart on page 6 to confirm appropriate dimming curve for compatibility with selected control.

MAXIMUM ALLOWABLE REMOTE DRIVER WIRING DISTANCES

	WIRE AWG							
DRIVER	12	14	16	18	20			
2EG, 2EN, 2ED, 2LD, 2DD	-	-	118'	72	46'			

LISTING

Cylinders and drivers CE Listed for Dry / Damp locations. Integral drivers ENEC and CB Listed.

DECLARE

LBC Red List Approved.

PART L

Part L compliant for all 75+ LPW residential and 95+ LPW commercial configurations.

FIXTURE WEIGHT

CP3X / Mounting - 5 lbs Remote Driver - 1.4 lbs

WARRANTY

Manufacturer's 1-year warranty guarantees product(s) listed to be free from defects in material and workmanship under normal use and service. 5-year warranty on LED and power supply to operate with 70% of the original flux and remain within a range of 3 duv. 10-year Lutron Advantage limited warranty available on Lutron equipped systems. Warranty period begins from the date of shipment by Seller. Consult website for full warranty terms and conditions.

CHANGE LOG

- 1. 2/15/2024: PART L COMPLIANCE ADDED
- 2. 3/15/2024: 10 DEGREE FIELD REDUCER ADDED, 10 DEGREE PERFORMANCE DATA UPDATED





©2024 Lucifer[®] Lighting Company

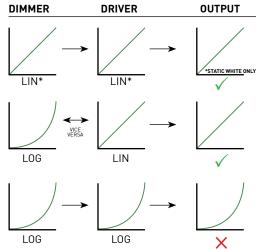
As part of its policy of continuous research and product development, the company reserves the right to change or withdraw specifications without prior notice. [PH] +1-210-227-7329 pg. 5 [FAX] +1-210-227-4967

DIMMING COMPATIBILITY

eldoLED DRIVER COMPATIBILITY

Power supply EG Manufacturer	Family/Model #
Busch-Jaeger	2112U-101
Jung	240-10
Leviton Lighting Controls	IP710-DLX
Lightolier Controls	ZP600FAM120
Merten	5729
Pass & Seymour	CD4FB-W
The Watt Stopper	DCLV1
Synergy	ISD BC
Crestron®	GLX-DIMFLV8
Crestron®	GLXP-DIMFLV8
Crestron®	GLPAC-DIMFLV4-*
Crestron®	GLPAC-DIMFLV8-*
Crestron®	GLPP-DIMFLVEX-PM
Crestron®	GLPP-1DIMFLV2EX-PM
Crestron®	GLPP-1DIMFLV3EX-PM
Crestron®	DIN-A08
Crestron®	DIN-4DIMFLV4
Crestron®	CLS-EXP-DIMFLV
Crestron®	CLCI-1DIMFLV2EX
Power supply EN Manufacturer	Family/Model #
Lutron Electronics	Nova T® - NTFTV
Lutron Electronics	Diva® - DVTV
Lutron Electronics	Nova® - NFTV
Lutron Electronics	GrafixEye® GRX-TVI w GRX3503
Lutron Electronics	Energy Savr Node™ - QSN-4T16-S
Lutron Electronics	TVM2 Module
Sensor Switch	nIO EZ
ABB	SD/S 2.16.1

ANALOG DRIVERS AND DIMMERS



LIN = LINEAR LOG = LOGARITHMIC *LIN-TO-LIN NOT COMPATIBLE FOR WARM DIM



luciferlighting.com

©2024 Lucifer[®] Lighting Company

As part of its policy of continuous research and product development, the company reserves the right to change or withdraw specifications without prior notice.