
FRAXION®3 SLIM LVS

WALLWASH



PROJECT NAME: TYPE:



ORDERING INFORMATION - DOWNLIGHT / HOUSING

SHAPE	TRIM	RATING	TYPE		FLANGE FINISH	BAFFLE FINISH		CRI/WATTAGE PACKAGE	CCT		OPTIC	install Type	CEILING THICKNESS		POWER SUPPLY
			w	-		1	-			-	ww			-	LVS
	d M Microflange T Trimless Drywall W Trimless Millwork	1 Dry/Damp 2 Wet* 'Requires provided suction cup to service or aim & focus)	W Wallwash	1	AG Satin Silver AU Cashmere Gold BB Burnt Bronze BK Black PR Primer	WH White AG Satin Silver AU Cashmere Gold BB Burnt Bronze BK Black PR Primer CF Custom Finish* * (Consult Factory)	81 81 91 91 91 91 91 91 91	STATIC WHITE 0511A 80+ CRI, 11 Watts Divd. Lumens - 1012 0515A 80+ CRI, 15 Watts Divd. Lumens - 1378 0521A 80+ CRI, 21 Watts Divd. Lumens - 1850 0511A 90+ CRI, 11 Watts Divd. Lumens - 869 0515A 90+ CRI, 15 Watts Divd. Lumens - 1184 0521A 90+ CRI, 11 Watts Divd. Lumens - 1589 7511A 97+ CRI, 11 Watts Divd. Lumens - 1589 7515A 97+ CRI, 15 Watts Divd. Lumens - 1040 7521A 97+ CRI, 15 Watts Divd. Lumens - 1395 WARM DIM 0W15A 90+ CRI, 15 Watts Divd. Lumens - 828 Halogen Profile Divd. Lumens - 840 EE PAGE 5 FOR DETAILED VARM DIM PROFILE OMPARISON. LL DELIVERED LUMEN UTPUTS REFLECT 3000K.	24 2400K* *190+CRI only) 27 2700K 30 3000K 35 3500K 40 4000K WL 2700K- 1800K WD 3000K- 1800K			V 10	1 0.50" - 1.375" 2 1.375" - 2.125" T 0.50" - 1.375" * Includes adjustable housing height bracket		LVS Low Voltage System

(WH)

White

Powder Coat

(AG) Satin Silver Powder Coat

(AU) Cashmere Gold Powder Coat

(BB) Burnt Bronze Powder Coat

(BK) Black Powder Coat

PART NUMBER NOTES

Housing and trim ship as e.g., F3RM1W-WHWH-90S11A2-3V1-LVS





APPLICATION NOTES

- Lucifer Lighting will not supply a fixture with a POE node or power supply inside the fixture. This allows for easier site install with nodes of 2 or more outputs.
- Consult node manufacturer for maximum remote wiring
- Housing and Fixture feature 18 Gauge wiring.
- Wiring connections are made in the splicing compartment or on the fixture using customer supplied connectors, ex. wire nuts, push-in connectors, or terminal blocks.
- Confirm node compatibility with factory if it is not listed. Customers are responsible for ensuring POE node drive current is set to correct values shown below.
- Customers must ensure voltage range of the proposed POE node encompasses the fixtures complete Vf range, both maximum and minimum. If assistance is required contact LLC rep or factory.

NODE COMPATIBILITY

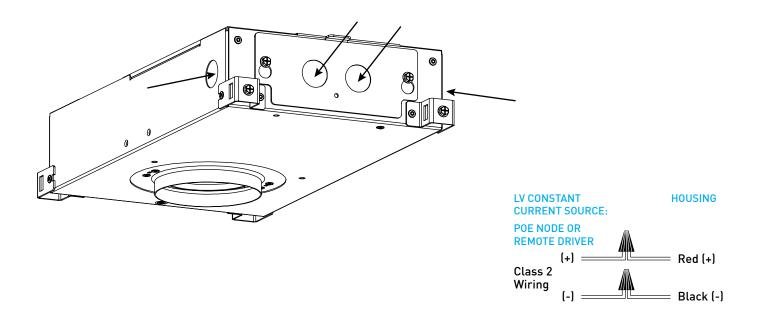
Manufacturer	Model Number
I © © Enabling Smart Buildings ™	NP50-60-C-F-5
molex	180996-1001 180996-1002 180996-2001 180996-2002
PLATFORMATICS	1 Channel Node, POE-LN2-1U-E 2 Channel Node, POE-LN2-2U-E 4 Channel Node, POE-LN2-4U-E

DRIVE CURRENT SPECIFICS

		80S			90S			97S		90	W
	11A	15A	21A	11A	15A	21A	11A	15A	21A	15AD	15AL
Minimum Vf	30.5	30.5	30.5	30.5	30.5	30.5	30.5	30.5	30.5	30.5	30.5
Maximum Vf	39	39	39	39	39	39	39	39	39	39	39
Current mA	250	350	500	250	350	500	250	350	500	350	350
Wattage W	8.2	11.8	17.4	8.2	11.8	17.4	8.2	11.8	17.4	11.8	11.8

WIRING DIAGRAM AND HOUSING ENTRY/ EXIT POINTS

WALLWASH HOUSING



ACCESSORIES

ALTERNATE BAFFLE ASSEMBLY (INCLUDES EFFECTS DEVICE)

ASSEMBLY		SHAPE	RATING		TYPE		BAFFLE FINISH
RBA	_				W	_	
REPLACEMENT BAFFLE ASSEMBLY		F3R Round F3S Square	1 Dry / Damp 2 Wet* *(Requires suction cup to service or aim & focus)	W	Wallwash		WH White BK Black PR Primer AU Cashmere Gold AG Satin Silver BB Burnt Bronze CF Custom Finish * *(Consult Factory)

REPLACEMENT OPTIC

Interchangeable optics accessible through fixture aperture.

□ R0-50-WW-2 Wallwash optic

T-GRID ACCESSORY KIT

Supplied with ceiling thickness "T" and recommended for installations in T-Grid up to 1.5" tall. Available for ceiling thicknesses from 0.50" - 2.125".

☐ TG-FX3-KIT

FURRING CHANNEL ACCESSORY KIT

Recommended for installations in furring channel. Available for ceiling thicknesses from 0.50" - 2.125".

☐ DHA-FC-KIT

HANGER BAR EXTENDER KIT

Extends hanger bars from 24.0" to 46.0" maximum.

□ FRX-HBE-46 Extender, Hanger Bar

REPLACEMENT APPLIQUÉ

□ DLA-APP-F3RT Round

□ **DLA-APP-F3ST** Square

[DATE OF REV: 02012024]

WALLWASH DESIGN GUIDE



30" SETBACK / 30" ON CENTER SPACING


- AVERAGE FC: 19.53
- MIN / MAX: 4.63
- 10FT CEILING SHOWN / 8-12FT IDEAL
- 9 FIXTURES / 25FT WALL SHOWN

ROUND



RECOMMENDED 36" SETBACK / 36" ON CENTER SPACING


- AVERAGE FC: 14.96
- MIN / MAX: 4.79
- 10FT CEILING SHOWN / 8-12FT IDEAL
- 9 FIXTURES / 30FT WALL SHOWN



42" SETBACK / 42" SPACING ON CENTER

- AVERAGE FC: 11.82
- MIN / MAX: 6.10
- 10FT CEILING SHOWN / 8-12FT IDEAL
- 9 FIXTURES / 35FT WALL SHOWN

SQUARE



30" SETBACK / 30" ON CENTER SPACING

- AVERAGE FC: 20.30
- MIN / MAX: 4.45
- 10FT CEILING SHOWN / 8-12FT IDEAL
- 9 FIXTURES / 25FT WALL SHOWN



RECOMMENDED 36" SETBACK / 36" ON CENTER SPACING

- AVERAGE FC: 15.59
- MIN / MAX: 4.47
- 10FT CEILING SHOWN / 8-12FT IDEAL
- 9 FIXTURES / 30FT WALL SHOWN



42" SETBACK / 42" SPACING ON CENTER

- AVERAGE FC: 12.29
- MIN / MAX: 5.76
- 10FT CEILING SHOWN / 8-12FT IDEAL
- 9 FIXTURES / 35FT WALL SHOWN

ADDITIONAL SPACINGS AND SETBACKS

reserves the right to change or withdraw specifications without prior notice.

ROUND									
ON CENTER SPACING		SETBACK							
	30"	36"	42"						
30"	SHOWN	AVERAGE FC: 17.71	AVERAGE FC: 15.93						
	ABOVE	MIN / MAX: 4.78	MIN / MAX: 5.19						
36"	AVERAGE FC: 16.38	SHOWN	AVERAGE FC: 13.57						
	MIN / MAX: 4.53	ABOVE	MIN / MAX: 5.20						
42"	AVERAGE FC: 14.11	AVERAGE FC: 12.90	SHOWN						
	MIN / MAX: 5.79	MIN / MAX: 5.94	ABOVE						

SQUARE								
ON CENTER	SETBACK							
SPACING	30"	36"	42"					
30"	SHOWN ABOVE	AVERAGE FC: 18.46 MIN / MAX: 4.45	AVERAGE FC: 16.69 MIN / MAX: 4.87					
36"	AVERAGE FC: 17.03 MIN / MAX: 4.26	SHOWN ABOVE	AVERAGE FC: 14.17 MIN / MAX: 4.91					
42"	AVERAGE FC: 14.69 MIN / MAX: 5.53	AVERAGE FC: 13.44 MIN / MAX: 5.47	SHOWN ABOVE					

*ALL DATA REFLECTS 90S15A LUMEN PACKAGE

pg. 4

PERFORMANCE - 3000K

LUMEN	WATTAGE	WALLWASH OPTIC			
PACKAGE	WATTAGE	DELIVERED	LPW		
80S11A	11	1012	92		
80S15A	15	1378	92		
80S21A	21	1850	88		
90S11A	11	869	79		
90S15A	15	1184	79		
90S21A	21	1589	76		
97S11A	11	763	69		
97S15A	15	1040	69		
97S21A	21	1395	66		
90W15AL	15	828	56		
90W15AD	15	840	56		

OUTPUT MULTIPLIER

ССТ	CCT SCALE
2400K	0.85
2700K	0.97
3000K	1.00
3500K	1.03
4000K	1.08

WARM DIM PERFORMANCE - SOFT FOCUS LENS - WW OPTIC

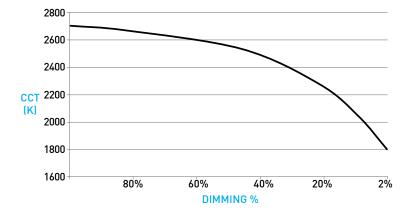
INCANDESCENT DIMMING PROFILE

90W15AL 2700K - 1800K	Full on 100%	Dimmed to 80%	Dimmed to 70%	Dimmed to 50%	Dimmed to 20%	Dimmed to 10%	Dimmed to 2%
CCT (K)	2700	2650	2620	2520	2180	1950	1800
Light Output (Lm)	828	662	579	414	165	82	16
Power (W)	15	12	10.5	7.5	3	1.5	0.3
Efficacy (LPW)	56	56	56	56	56	56	56

3100 2900 2700 2500 CCT (K) 2300 2100 1900 1700-80% 60% 40% 20% 2% **DIMMING %**

HALOGEN WARM DIM PROFILE

90W15AD 3000K - 1800K	Full on 100%	Dimmed to 80%	Dimmed to 70%	Dimmed to 50%	Dimmed to 20%	Dimmed to 10%	Dimmed to 2%
CCT (K)	3000	2950	2920	2775	2375	2000	1800
Light Output (Lm)	840	672	588	420	168	84	16
Power (W)	15	12	10.5	7.5	3	1.5	0.3
Efficacy (LPW)	56	56	56	56	56	56	56



reserves the right to change or withdraw specifications without prior notice.

pg. 5

DOWNLIGHT / HOUSING

(A) LED

Integral LED module design enables field service / replacement through housing aperture.

OPTIC

Robust light engine with optimized optic pairing integrates Reflection, Refraction, and TIR principles.

© TRIMLESS MILLWORK SPACERS

Provided for Trimless Millwork installations; includes (1) 1/16" spacer and (5) 1/8" spacers.

TRIM EXTENSION

Provided for -2 ceiling thickness; accommodates 2.125" max ceiling thickness.

■ MICROFLANGE PROFILE

Features 0.30" flange. Thickness measures 0.06". Installed after ceiling is complete. Requires 3.375" diameter cutout. Wet location features integral silicone gasket.

TRIMLESS DRYWALL PROFILE

Installs totally flush with the ceiling with no visible trim. Appliqué includes screws for mounting and has 0.06" plaster stop. Not recommended for stucco applications.

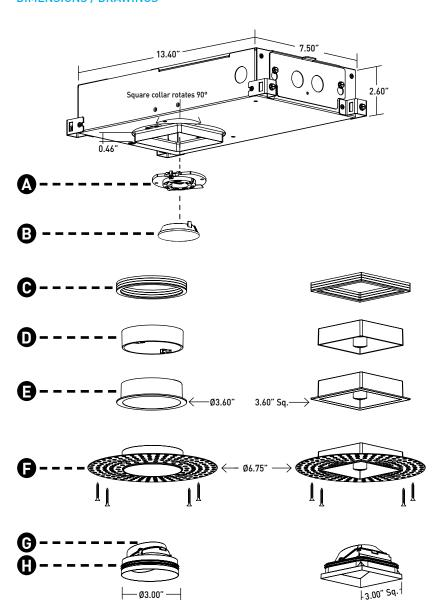
MEDIA

Asymmetrical spread lens, included and sealed in place, combined with angled optic and wide aperture enhance uniformity. Suction tool provided for removal of baffle.

A BAFFI F

Die-cast baffle minimizes aperture glare and conceals view into housing; includes gasket.

DIMENSIONS / DRAWINGS





DOWNLIGHT / HOUSING

□ IC HOUSING

- For IC ceilings.
- No setback from polycell spray foam insulation having max R-Value of 60 on all sides and top of housing.

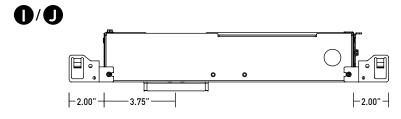
NIC HOUSING

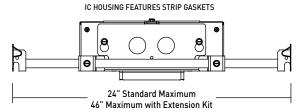
- Minimum 0.50" setback from combustible and non-combustible materials on all sides and top of housing.
- Minimum 3.00" setback from insulation material having max R-Value 30 on all sides and top of housing.
- Minimum 6.00" setback from polycell spray foam insulation having max R-Value 60.
- ADJUSTABLE HANGER BAR HEIGHT ACCESSORY
 Provided with ceiling thickness "T" and recommended for installations in T-Grid up to 1.5" tall. Hanger bars are installed to adjustable bracket. Allows housing to be raised and lowered; ceiling thickness remains 0.5" to 1.375" max.
- APPLIQUÉ DETAIL Appliqué for plaster floating directly to baffle.

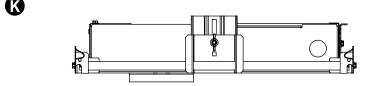
HOUSING NOTES

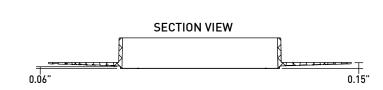
- Do not install NON-IC housings in environments where ambient temperatures exceed 40°C (104°F).
 See table below for IC housings.
- Splice connections may be serviced from room side.
- Consult factory for spacing requirements for any installations exceeding R-Value 60.
- Hanger bars fitted to short side of housing or long side when TG accessory is specified; extend from 14.0" to 24.0", but may be field cut to accommodate narrow stud spacing. Can be extended up to 46" maximum with FRX-HBE-46 kit.
- Hanger bars and brackets add 4.00" max to the overall dimension, but are exclusive of the setback requirements.
- Housings for round trims feature a round aperture housing collar. Housings for square trims feature a square housing collar that rotates up to 90 degrees for fixture alignment. Housing collars accommodate ceiling thicknesses between 0.50" and 2.125".

IC HOUSING MAX AMBIENT TEMPERATURE						
LUMEN PACKAGE	TEMPERATURE					
11W STATIC WHITE	12111 21111 1112					
	40°C (104°F)					
15W STATIC WHITE	35°C (95°F)					
21W WHITE	25°C (77°F)					
15W WARM DIM	30°C (86°F)					









TECHNICAL

CONSTRUCTION

Downlight: Painted finishes are granulated powder coat.

Housing: Aluminum and 22 Gauge galvanized steel. Extruded aluminum

housing panel to act as heat-sink.

Appliqué: Zinc alloy.

STATIC WHITE LED



2-step MacAdam ellipse LED module available in 80+, 90+ and 97+ CRI configurations in color temperatures of 2700K, 3000K, 3500K and 4000K. 3-step MacAdam ellipse LED module available in 90+ CRI configuration in color temperature of 2400K. Average rated lamp life of 50,000 hours. LED and driver assemblies are field-replaceable.

WARM DIM LED



3-step MacAdam ellipse warm dim LED module available in 90+ CRI configuration. 3000K or 2700K at full brightness, warming to 1800K at full dim. Average rated lamp life of 50,000 hours. LED and driver assemblies are field-replaceable.

Recommended fixture spacing is 36" on center with 36" setback from wall plane.

LISTING

cTUVus listed to UL2108 standard for Dry / Damp and Wet locations. CCEA and Airtight Listed.

BUY AMERICAN ACT

All Fraxion3 Slim Wallwash configurations are Buy American Act compliant.

DECLARE

LBC Red List Approved.

WEIGHT

Fixture - 1.8 lbs

LIMITED WARRANTY

Manufacturer's 1-year warranty guarantees product(s) listed to be free from defects in material and workmanship under normal use and service. 5-year warranty on LED to operate with 70% of the original flux and remain within a range of 3 duv. Warranty period begins from the date of shipment by Seller. Consult website for full warranty terms and conditions.

CHANGE LOG

- 1. 01/12/2021: ADDED 2200K, 2700K-1800K WARM DIM AND 10 DEGREE OPTIC OFFFRINGS
- 2.04/30/2021: REMOVED QUICK SHIP.
- 3.10/17/2022: REMOVED 90W13A 3200K-1800K WARM DIM AND ADDED 90W12A 3000K-1800K WARM DIM.
- 4. 10/17/2022: UPDATED MAX AMBIENT TEMPERATURE TABLE.
- 5.04/26/2023: ADDED DECLARE LBC RED LIST APPROVED.
- 6.08/07/2023: ADDED NEW LED AND OPTIC OFFERINGS. REMOVED 2200K OFFERING.
- 7.02/01/2024: ADDED 2400K OFFERING.



