CYLINDER 1 SUSPENDED CABLE

Our best-selling cylinders keep getting better. Suspended cylinders are offered in a broad range of sizes and more than a dozen finish options, with field-cuttable cables and lumens from 800 to almost 4000lm. PROJECT NAME:

TYPE:



ORDER	ING INFORM	MATION			(4) compon	hip Product. All rough in ents ship within 10 days antities of 100.	24	JA8-2022	COMPLIAN	CE INDICATED E	BY SHADING
CYLINDER	LENGTH	FUNCTION	RATING	Cylinder Finish	BAFFLE FINISH	CRI / WATTAGE PACKAGE	ССТ	OPTIC	MEDIA	POWER SUPPLY	MOUNTING
CP1X		D	1								
CP1X 2.5" Ø	096W 96" White 192W 192" White 096B 96" Black 192B 192" Black XXXB Black Cable* XXXW White Cables *(Specify Length in inches) *(Cable is field cuttable)	D Downlight	1 Dry / Damp (IP30)	Bronze BB Burnt Bronze BK Black CF Custom Finish* *(Consult Factory) ALUMINA FINISHES 01 Brushed Obsidian 02 Matte Obsidian 03 Brushed Dark Patinated Bronze 04 Matte Dark Patinated Bronze 05 Brushed Aged Aluminum 06 Matte Aged Aluminum 07 Brushed Cast Brass 08 Matte Cast Brass	 01 Brushed Obsidian 02 Matte Obsidian 03 Brushed Dark Patinated Bronze 04 Matte Dark Patinated Bronze 05 Brushed Aged Aluminum 06 Matte Aged Aluminum 07 Brushed Cast Brass 08 Matte Cast Brass 09 Brushed Light Patinated Bronze 10 Matte Light 	WARM DIM 90W18A 90+ CRI, 18 Watts Incandescent Profile 1216 Im delivered 1216 Im delivered 1202 Im delivered *SEE PAGE 3 FOR DETAILED PERFORMANCE CONFIGURA-TIONS AND WARM DIM PROFILE COMPARISON. TUNABLE WHITE IREMOTE DRIVER ONLY] 90117A 90+ CRI, 17 Watts Cool Profile 1251 Im delivered Warm Profile 1291 Im delivered	24 2400K* *190+CRI only] 27 2700K 30 3000K 35 3500K 40 4000K WD 3000K - 1800K TH 5000K - 2700K TR 4000K - 1800K	10 10°• (<16)	 *(Required for 10° optic) ALTERNATE MEDIA 0 No Lens* *(Not available for Warm Dim) 2 Honey Comb Louver (HCL)* *(Not available for Warm Dim) 3 Clear Glass Lens (CGL)* *(Not available for Warm Dim) 5 Frosted Glass Lens (FGL) 6 Frosted Soft Focus Lens (FSEL) 7 Frosted Linear Spread Lens (FLSL) C Clear Glass Film w/ Honeycomb Louver S Soft Focus Film w/ Honeycomb Louver 	INTEGRAL UCA 0-10V Analog 120-277V 1CE 120V Electronic Forward/Reverse REMOTE (120V) 1TR Philips, 2% Forward/Reverse 1L2 Lutron Hi-Lume 1%, 2-Wire 1RE Forward/Reverse REMOTE (120-277V) URA 0-10V Analog ULH Lutron Hi-Lume Ecosystem 1% Fade to Black UAN Philips Xitanium 1%0-10V, LIN ULH DHIDS Xitanium 1%0-10V, LIN ULH Philips Xitanium 1%0-10V, LIN UEG eldoLED, 0.1%0-10V, LIN UEG eldoLED, 0.1%0-10V, LIN UED eldoLED, 0.1%0-10V, LIN UED eldoLED, 0.1% DALI-2, LIN UAS1/ Athena Control UCSR ELdoLED, 0.1% 120-277V! "Includes Node. Extended lad time, consult factory, UASR/UCSR includes shunt.]	ROUGH-IN JBMP 4" Sq. or 4/0 Junction Box Mounting Plate FINISH OUT CMJB*1/2" and 3/4" Conduit Ceiling Mount Junction Box* finishes. Atumina finish fixtures ship with Black powdercoat CMJB.J SMK3 3/0 Surface Mount Kit* SMK4 4/0 Surface Mount Kit* *[Available in powdercoat finishes.]

PART NUMBER NOTES

• Ships as e.g., CP1X096BD1WHWH80S17A304041CE3

luciferlighting.com

• Remote driver ships as e.g., PS-RMT-80S17A-1RE3

• Mounting part numbers listed on page 5



©2024 Lucifer[®] Lighting Company

As part of its policy of continuous research and product development, the company reserves the right to change or withdraw specifications without prior notice.

(C) (PH] +1-210-227-7329 pg. 1 [FAX] +1-210-227-4967 pg. 1

CYLINDER 1 SUSPENDED CABLE

ACCESSORIES

REPLACMENT MEDIA	
SFL-CY1X-03	Soft Focus Lens
HCL-CY1X-03	Honeycomb Louver *
*(Not available for Warm Dim	
CGL-CY1X-03	Clear Glass Lens *
*(Not available for Warm Dim)
🗆 FGL-CY1X-03	Frosted Glass Lens
FSFL-CY1X-03	Frosted Soft Focus Lens
FLSL-CY1X-03	Frosted Linear Spread Lens
CGL-HCL-CY1X-03	Clear Glass Film W/ Honeycomb Louver
SFL-HCL-CY1X-03	Soft Focus Film W/ Honeycomb Louver
	,

STATIC WHITE REPLACEMENT OPTICS

🗆 R0-50-15-S	15° optic
🗆 R0-50-20-S	20° optic
🗆 R0-50-25-S	25° optic
🗆 R0-50-40-S	40° optic
🗆 R0-50-60-S	60° optic

WARM DIM REPLACEMENT OPTICS

□ R0-50-20-W	20° optic
🗆 R0-50-25-W	25° optic
🗆 RO-50-40-W	40° optic
🗆 R0-50-60-W	60° optic

TUNABLE WHITE REPLACEMENT OPTICS

🗆 RO-50-15-T	15° optic
🗆 RO-50-20-T	20° optic
🗆 RO-50-25-T	25° optic
🗆 RO-50-40-T	40° optic
🗆 RO-50-60-T	60° optic

EMERGENCY LIGHTING - REMOTE MOUNT ONLY

During disruption of main power, emergency battery inverter provides temporary 120V or 277V to fixture.

- □ EMB-S-25-120/277-LEDX 25 watt max capacity, 120 or 277 VAC 60Hz
- 100 watt max capacity, 120 VAC 60Hz, 0-10V dimmable □ EMB-S-100-120-LEDX
- □ EMB-S-100-277-LEDX 100 watt max capacity, 277 VAC 60Hz, 0-10V dimmable
- □ EMB-S-250-120/277-LEDX

EMB-S-250-120/277-LEDX 250 watt max capacity, 120 or 277 VAC 60Hz

*SHUNT REQUIRED FOR USE WITH ATHENA AND CASAMBI CONTROLS, CONSULT FACTORY FOR DETAILS.





CYLINDER 1 SUSPENDED CABLE

STATIC WHITE PERFORMANCE - 3000K

LUMEN	WATTS	10° OPTIC FIELD REDUCER		15° OPTIC SOFT FOCUS LENS		20° OPTIC SOFT FOCUS LENS		25° OPTIC SOFT FOCUS LENS		40° OPTIC SOFT FOCUS LENS		60° OPTIC SOFT FOCUS LENS	
PACKAGE	WAITS	DLVD	LPW	DLVD	LPW	DLVD	LPW	DLVD	LPW	DLVD	LPW	DLVD	LPW
80S11A	11	-	-	891	76	1080	98	1088	98	1002	91	1104	100
80S17A/C	17	779	46	1451	73	1623	95	1624	95	1495	88	1643	96
90S11A	11	-	-	846	76	931	84	938	85	864	78	952	86
90S17A/C	17	671	39	1251	73	1399	82	1400	82	1291	75	1416	83
97S11A	11	-	-	744	67	819	74	825	75	760	69	838	76
97S17A/C	17	579	34	1101	64	1231	72	1232	72	1136	66	1246	73
90W18AL (2700K-1800K)	18	-	-	-	-	1049	61	1023	60	930	54	997	58
90W18AD (3000K-1800K)	18	-	-	-	-	1039	61	1014	59	934	54	979	57
90T17ATR (4000K-1800K)	17	-	-	1112	65	1230	72	1234	72	1157	68	1291	75
90T17ATH (5000K-2700K)	17	-	-	1100	64	1213	71	1215	71	1174	69	1251	73

JA8-2022 INDICATED BY SHADING

UNIFIED GLARE RATING

10° OPTIC	15° OPTIC	20° OPTIC	25° OPTIC	40° OPTIC	60° OPTIC	WALLWASH
FIELD REDUCER	SOFT FOCUS LENS	WALLWASH LENS				
<16	<16	<10	<10	<10	<16	

OUTPUT MULTIPLIER

ССТ	CCT SCALE
2400K	0.76
2700K	0.957
3000K	1.000
3500K	1.019
4000K	1.030

MEDIA LIGHT LOSS FACTOR

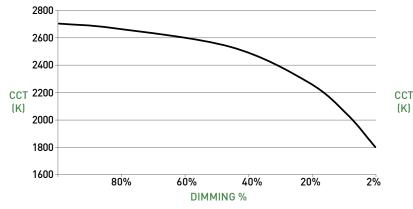
MEDIA	LIGHT LOSS FACTOR
No Lens	1.07
CGL	0.99
SFL	1.00
FGL	0.90
FSFL	0.84
FLSL	0.85
HCL	0.68
SFL+HCL	0.63

TUNABLE WHITE MULTIPLIER

ССТ	5000K- 2700K	4000K- 1800K
5000K	1.16	-
4000K	1.08	1.14
3500K	1.04	1.07
3000K	1.00	1.00
2700K	0.96	0.92
2400K	-	0.84
1800K	-	0.69

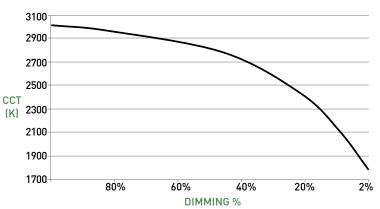
WARM DIM PERFORMANCE - SOFT FOCUS LENS - 60° OPTIC INCANDESCENT DIMMING PROFILE

90W18AL 2700K - 1800K	Full on 100%	Dimmed to 80%	Dimmed to 70%	Dimmed to 50%	Dimmed to 20%	Dimmed to 10%	Dimmed to 2%
ССТ (К)	2700	2650	2620	2520	2180	1950	1800
Light Output (Lm)	1216	973	851	608	243	122	24
Power (W)	18	14	13	9	4	2	0.4
Efficacy (LPW)	67	67	67	67	67	67	67



HALOGEN DIMMING PROFILE

90W18AD 3000K - 1800K	Full on 100%	Dimmed to 80%	Dimmed to 70%	Dimmed to 50%	Dimmed to 20%	Dimmed to 10%	Dimmed to 2%
ССТ (К)	3000	2950	2920	2775	2375	2000	1800
Light Output (Lm)	1202	962	841	601	240	120	24
Power (W)	18	14	13	9	4	2	0.4
Efficacy (LPW)	66	66	66	66	66	66	66





luciferlighting.com ©2024 Lucifer® Lighting Company

As part of its policy of continuous research and product development, the company reserves the right to change or withdraw specifications without prior notice.

CYLINDER 1 SUSPENDED CABLE

PENDANT

DIMENSIONS / DRAWINGS

CANOPY

Die-cast 1.60" (41mm) canopy accommodates flat and slope ceiling conditions. Conceals hidden twist-on mounting hardware. Available with integral or remote driver.

CABLE

Black or white cable available; up to 192.0" length; cable may be cut in field.

C LUMINAIRE

Die-cast body with integral heat sink and LED.

01 OPTICS

Robust light engine with optimized optic pairing integrates Reflection, Refraction, and TIR offering 10°, 15°, 20°, 25°, 40° & 60° beams.

10° FIELD REDUCER

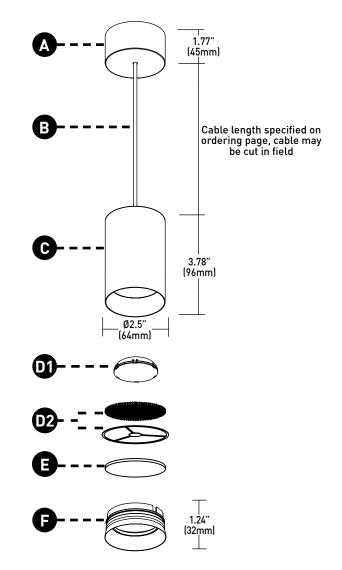
Included with 10° optic. Reduces field angle by 10%.

MEDIA

Cylinder baffle assembly can accept 2 lenses; soft focus lens or no lens standard and sealed in place.

B BAFFLE

Die-cast baffle minimizes aperture glare and conceals view into fixture.





©2024 Lucifer[®] Lighting Company

MOUNTING

G JBMP

Mounting plate (concealed) for standard 4" square or 4" 4/0 j-box . To be installed during rough-in prior to substrate. Fixture to mount flush with minimalist transition to ceiling.

Part Number - CP1X-JBMP

SMK3

Surface mount kit includes mounting plate and 4" concealer plate that installs between fixture and standard 3" 3/0 j-box for existing applications where standard j-box cutout is to be concealed.

Part Number - CP1X-SMK-3/0-(FINISH)

SMK4

Surface mount kit includes mounting plate and 5" concealer plate that installs between fixture and standard 4" 4/0 j-box for existing applications where standard j-box cutout is to be concealed.

Part Number - CP1X-SMK-4/0-(FINISH)

CMJB

Ceiling mount junction box perfectly matches the cylinder profile for a continuous, integrated look where exposed ceiling mount junction box and conduit applications apply. For use with 1/2" and 3/4" EMT conduit only. Features two conduit entrances on either side and one conduit knockout on top of j-box. J-box is IP10 rated; painted finishes only. Blank off plugs included.

Part Number - CP1X-CMJB-(FINISH)

MOUNTING NOTES

- JBMP not recommended for use with pancake style j-box.
- Fixtures are surface mount and must have access to free air. For applications involving slat ceilings or confined mounting, consult Comprehensive Install Guide for required clearances for proper air flow and servicing.

REMOTE POWER SUPPLY

S PS-RMT

Remote power supply must be mounted in accessible area. Mounting device still required. Consult page 7 for dimming compatibility list. Consult install guide for complete details of suitable controls, wiring diagrams, and maximum allowable secondary run lengths between PS-RMT and cylinder.

ATHENA / CASAMBI CONTROL

Controls integrated into remote driver assembly. All equipment is serviceable.

Athena Model Number: A-WN-D01-RF-BL & DC-0EM-DBI

Casambi Model Number: BT-S1E1-5400

M ATHENA / CASAMBI EM SHUNT

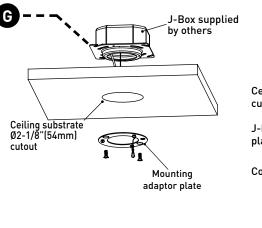
Inlcuded with drivers specified as ASR, ADR, CSR, or CDR. One required for each wireless EM fixture, requires class 2 control wiring between fixture and shunt. Features integrated test switch.

luciferlighting.com

Model Number: PS-RMT-SHUNT



DIMENSIONS / DRAWINGS



2.68"(68mm)

Blank-off

plug

 $\left[\left(\cdot \right) \right]$

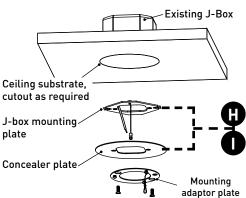
Mounting

adaptor plate

FMT conduit

(by others), no

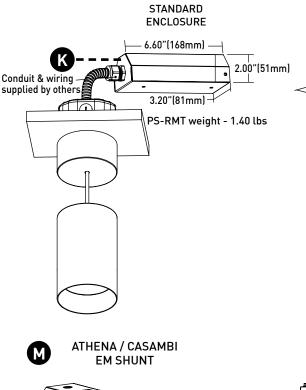
fitting required

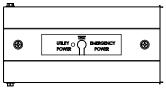


ATHENA / CASAMBI

ENCLOSURE

6.94





©2024 Lucifer[®] Lighting Company

6.94"

As part of its policy of continuous research and product development, the company reserves the right to change or withdraw specifications without prior notice.

3 35

2.00

TECHNICAL CONSTRUCTION

<u>Pendant</u>: Die-cast aluminum body with integrated heat sink; painted finishes are granulated powder coat. Alumina finishes are anodized aluminum.

<u>CMJB</u>: Die-cast aluminum body; painted finishes are granulated powder coat. <u>Remote Power Supply</u>: 22 Gauge galvanized steel.

STATIC WHITE LED

2-step MacAdam ellipse LED module available in 80+, 90+ and 97+ CRI configurations in color temperatures of 2700K, 3000K, 3500K and 4000K.

3-step MacAdam ellipse LED module available in 90+ CRI configuration in color temprtature of 2400K. Average rated lamp life: 50,000 hours. LED and driver assemblies are field-replaceable.

Average rated lamp life of 50,000 hours. LED and driver assemblies are field-replaceable.

WARM DIM LED

3-step MacAdam ellipse warm dim LED module available in 90+ CRI configuration. 3000K or 2700K at full brightness, warming to 1800K at full dim. Average rated lamp life of 50,000 hours. LED and driver assemblies are field-replaceable.

TUNABLE WHITE LED

3-Step MacAdam ellipse tunable white LED module available in 90+ CRI configuration. Features tuning range of 2700K to 5000K and 1800K to 4000K. Average rated lamp life of 50,000 hours. Driver assemblies are field-replaceable.

POWER SUPPLY PERFORMANCE AND DIMMING INFORMATION

		PHASE					0-10V				EC0		DALI		ATHENA	CASAMBI
Power Supply	1CE/1RE	1TR	1L2	UCA/ URA	UAN	ULN	UEG	UEN	UDG	UDN	ULH	UED	ULD	UDD	UAS/UAD	UCS/UCD
Minimum °C	-20 °C	-20°C	0°C	-20°C	-20 °C	-20 °C	-20 °C	-20 °C	-20°C	-20 °C	0°C	-20 °C	-20 °C	-20°C	0°C	-20 °C
Maximum °C	40 °C	40 °C	40 °C	40 °C	40 °C	40 °C	40 °C	40 °C	40 °C	40 °C	40 °C	40 °C	40 °C	40 °C	40 °C	40 °C
Dimming %	1.0%	2.0%	1.0%	1.0%	1.0%	1.0%	0.1%	0.1%	0.1%	0.1%	1.0%	0.1%	0.1%	0.1%	0.1%	0.1%

Note: For 1TR, 1L2, ULH, UAN, ULN, UEG and UEN drivers consult chart on page 8 to confirm appropriate dimming curve for compatibility with selected control.

MAXIMUM ALLOWABLE REMOTE DRIVER WIRING DISTANCES

		۷	VIRE AW	G	
DRIVER	12	14	16	18	20
URA, 1RE	-	164'	105'	66'	40'
1TR, UAN, ULN	285'	180'	113'	71'	45'
1L2, ULH	60'	40'	25'	15'	-
UEG, UEN, UED, ULD, DD1, DG1, DN1, UAS, UCS, UAD, UCD	-	-	118'	72	46'

MOUNTING

Cylinder is supplied with a mounting adaptor plate, which integrates with required additional mounting accessories specified separately according to field application conditions, providing a minimalist transition from standard 4/0 or 4" square junction boxes and accommodating ceiling thicknesses of 0.44" (12mm) to 0.75" (19mm). Ceiling-mount junction box available for 1/2" (13mm) and 3/4" (19mm) conduit and feature concealed internal clamps for clean fitting-free conduit exit and entry.

LISTING

cTUVus listed to UL1598 standard for Dry / Damp (IP30) locations. Title 24 JA8-2022 Listed. NEMA 410 compliant. Buy American Act Compliant.

DECLARE

LBC Declared

FIXTURE WEIGHT

CP1X / Mounting - 4 lbs Remote Driver - 1.4 lbs

LIMITED WARRANTY

Manufacturer's 1-year warranty guarantees product(s) listed to be free from defects in material and workmanship under normal use and service. 5-year warranty on LED and power supply to operate with 70% of the original flux and remain within a range of 3 duv. 10-year Lutron Advantage limited warranty available on Lutron equipped systems. Warranty period begins from the date of shipment by Seller. Consult <u>website</u> for full warranty terms and conditions.



[DATE OF REV: 03152024]

©2024 Lucifer[®] Lighting Company

As part of its policy of continuous research and product development, the company reserves the right to change or withdraw specifications without prior notice.



1.03/15/2024: ADDED 10 DEGREE FIELD REDUCER, UPDATED 10 DEGREE PERFORMANCE DATA.



[PH] +1-210-227-7329

[FAX]+1-210-227-4967

pg. 6

DIMMING COMPATIBILITY

PHILIPS DRIVER COMPATIBILITY

Power supply 1TR Manufacturer	Family/Model #
Lutron Electronics	DV-600P
Lutron Electronics	DVELV-303P
Lutron Electronics	NTELV-600
Lutron Electronics	MAELV-600
Lutron Electronics	SELV-300P
Lutron Electronics	DVLV-600P
Lutron Electronics	NFTU-5A
Lutron Electronics	CTCL-153P
Lutron Electronics	GL-600H
Lutron Electronics	S-600P
Lutron Electronics	РНРМ
Power supply UAN / ULN Manufacturer	Family/Model #
Lutron Electronics	DVTV plus PP-DV
Lutron Electronics	DVSCTV plus PP-DV
Lutron Electronics	DVSTV
Lutron Electronics	DVSCSTV
Lutron Electronics	QSGRJ-XP plus GRX-TVI
	QSORJ-AP plus ORA-IVI
Lutron Electronics	QSGRJ-XE plus GRX-TVI
Lutron Electronics Lutron Electronics	
	QSGRJ-XE plus GRX-TVI
Lutron Electronics	QSGRJ-XE plus GRX-TVI QSGR-XE plus GRX-TVI
Lutron Electronics Lutron Electronics	QSGRJ-XE plus GRX-TVI QSGR-XE plus GRX-TVI NFTV plus PP-DV
Lutron Electronics Lutron Electronics Lutron Electronics	QSGRJ-XE plus GRX-TVI QSGR-XE plus GRX-TVI NFTV plus PP-DV NTSTV
Lutron Electronics Lutron Electronics Lutron Electronics Lutron Electronics	QSGRJ-XE plus GRX-TVI QSGR-XE plus GRX-TVI NFTV plus PP-DV NTSTV RMJ-5T
Lutron Electronics Lutron Electronics Lutron Electronics Lutron Electronics Lutron Electronics	QSGRJ-XE plus GRX-TVI QSGR-XE plus GRX-TVI NFTV plus PP-DV NTSTV RMJ-ST RMJS-8T

LUTRON DRIVER COMPATIBILITY

Power supply 1L2 Lutron Product Family	Part No.
Maestro WirelessR 600 W dimmer	MRF2-6ND-120-
Maestro WirelessR 1000 W dimmer	MRF2-10ND-120-
Caséta® Wireless Pro 1000 W dimmer	PD-10NXD-
GRAFIK T™ CL® dimmer	GT-250M- GTJ-250M-
HomeWorks® QS adaptive dimmer	HQRD-6NA-
HomeWorks® QS 600 W dimmer	HQRD-6ND-
HomeWorks® QS 1000 W dimmer	HQRD-10ND-
RadioRA® 2 adaptive dimmer	RRD-6NA-
RadioRA® 2 1000 W dimmer	RRD-10ND
myRoom™ DIN power module	MQSE-4A1-D
HomeWorks® QS DIN power module	LQSE-4A1-D
HomeWorks® QS wallbox power module	HQRJ-WPM-6D-120
HomeWorks® wallbox power module	HWI-WPM-6D-120
GRAFIK Eye® QS control unit	QSGR-, QSGRJ-
GRAFIK Eye® 3000 control unit	GRX-3100- GRX-3500-
RPM-4U module (LCP, HomeWorks® QS, GRAFIK Systems™, Quantum®)	HW-RPM-4U-120 LP-RPM-4U-120
RPM-4A module (LCP, HomeWorks® QS, GRAFIK Systems™, Quantum®)	HW-RPM-4A-120, LP-RPM-4A-120
GP dimming panels	Various
Ariadni CL 250W dimmer	AYCL-253P-
Diva CL 250W dimmer	DVCL-253P- DCSCCL-253P-
Nova T CL 250W dimmer	NTCL-250-
Power supply ULH Lutron Product Family	Part No.
PowPak Dimming Modules	RMJ-EC032-DV-B
PowPak Dimming Modules	FCJ/FCJS-ECO
Energi Savr Nodes	QSN-1ECO-S
GRAFIK Eye QS control unit Homeworks QS control unit	QSN-2ECO-S
GRAFIK Eye QS control unit Homeworks QS control unit	QSGRJE (wireless) QSGRE
Quantum Hub	QP22C
Quantum Hub	QP24C
Quantum Hub	QP26C
Quantum Hub	QP28C

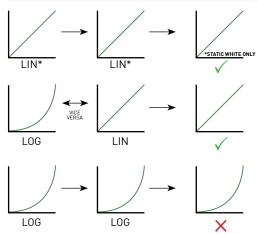
eldoLED DRIVER COMPATIBILITY

Power supply UEG / UEN Dimmer / Switch Control Manufacturer	Family/Model #
Busch-Jaeger	2112U-101
Jung	240-10
Leviton Lighting Controls	IP710-DLX
Lightolier Controls	ZP600FAM120
Lutron Electronics	Nova T® - NTFTV
Lutron Electronics	Diva® - DVTV
Lutron Electronics	Nova® - NFTV
Merten	5729
Pass & Seymour	CD4FB-W
The Watt Stopper	DCLV1
Sensor Switch	nIO EZ
Synergy	ISD BC
Power supply UEG / UEN Dimmer / Switch Control Manufacturer	Family/Model #
Dimmer / Switch Control	GrafixEye® GRX-TVI w GRX3503
Dimmer / Switch Control Manufacturer	GrafixEye® GRX-TVI w GRX3503 Energy Savr Node™ - QSN-4T16-S
•	
Manufacturer	Energy Savr Node™ - QSN-4T16-S
Manufacturer Lutron Electronics	Energy Savr Node™ - QSN-4T16-S TVM2 Module
Manufacturer Lutron Electronics Crestron®	Energy Savr Node™ - QSN-4T16-S TVM2 Module GLX-DIMFLV8
Manufacturer Lutron Electronics Crestron® Crestron®	Energy Savr Node [™] - QSN-4T16-S TVM2 Module GLX-DIMFLV8 GLXP-DIMFLV8
Manufacturer Lutron Electronics Crestron® Crestron® Crestron®	Energy Savr Node [™] - QSN-4T16-S TVM2 Module GLX-DIMFLV8 GLXP-DIMFLV8 GLPAC-DIMFLV4-*
Manufacturer Lutron Electronics Crestron® Crestron® Crestron® Crestron®	Energy Savr Node [™] - QSN-4T16-S TVM2 Module GLX-DIMFLV8 GLXP-DIMFLV8 GLPAC-DIMFLV4-* GLPAC-DIMFLV8-*
Manufacturer Lutron Electronics Crestron® Crestron® Crestron® Crestron® Crestron®	Energy Savr Node [™] - QSN-4T16-S TVM2 Module GLX-DIMFLV8 GLXP-DIMFLV8 GLPAC-DIMFLV4-* GLPAC-DIMFLV8-* GLPP-DIMFLV8-*
Manufacturer Lutron Electronics Crestron® Crestron® Crestron® Crestron® Crestron® Crestron®	Energy Savr Node [™] - QSN-4T16-S TVM2 Module GLX-DIMFLV8 GLXP-DIMFLV8 GLPAC-DIMFLV4-* GLPAC-DIMFLV4-* GLPP-DIMFLVEX-PM GLPP-1DIMFLV2EX-PM
Manufacturer Lutron Electronics Crestron® Crestron® Crestron® Crestron® Crestron® Crestron® Crestron® Crestron®	Energy Savr Node [™] - QSN-4T16-S TVM2 Module GLX-DIMFLV8 GLXP-DIMFLV8 GLPAC-DIMFLV4-* GLPAC-DIMFLV4-* GLPP-DIMFLVEX-PM GLPP-1DIMFLV2EX-PM GLPP-1DIMFLV3EX-PM
Manufacturer Lutron Electronics Crestron® Crestron® Crestron® Crestron® Crestron® Crestron® Crestron® Crestron® Crestron®	Energy Savr Node [™] - QSN-4T16-S TVM2 Module GLX-DIMFLV8 GLXP-DIMFLV8 GLPAC-DIMFLV4-* GLPAC-DIMFLV4-* GLPP-DIMFLVEX-PM GLPP-1DIMFLV2EX-PM GLPP-1DIMFLV3EX-PM DIN-A08
Manufacturer Lutron Electronics Crestron® Crestron® Crestron® Crestron® Crestron® Crestron® Crestron® Crestron® Crestron® Crestron®	Energy Savr Node [™] - QSN-4T16-S TVM2 Module GLX-DIMFLV8 GLXP-DIMFLV8 GLPAC-DIMFLV4-* GLPAC-DIMFLV8-* GLPP-DIMFLV8-* GLPP-1DIMFLV2X-PM GLPP-1DIMFLV2EX-PM DIN-A08 DIN-4DIMFLV4

ANALOG DRIVERS AND DIMMERS DRIVER



OUTPUT



LIN = LINEAR LOG = LOGARITHMIC *LIN-TO-LIN NOT COMPATIBLE FOR WARM DIM



©2024 Lucifer® Lighting Company

Homeworks QS power module

myRoom Plus power module

As part of its policy of continuous research and product development, the company reserves the right to change or withdraw specifications without prior notice.

LQSE-2ECO-D